West Sussex Capital Strategy 2021-2041

1. Purpose

- 1.1 The West Sussex Capital Strategy 2021-41 drives the Council's strategic capital investment ambition to support the sustainable long-term delivery of services. The Strategy supports delivery of the West Sussex Plan, the Council's vision for the county and its commitment to the communities of West Sussex as part of a suite of strategic financial management approaches that inform the Medium-Term Financial Strategy.
- 1.2 The Capital Strategy is informed by the Council's Asset Management Strategy, which collates services' asset requirements and integrates them with corporate asset management objectives. It sets the framework for prioritising the identification, development and delivery of capital projects across all services seeking investment. It establishes the control environment for delivering and reporting projects, ensuring consistent and transparent decision-making.
- 1.3 The Strategy conforms with the Local Government Act 2003, which sets out the power to borrow, affordable borrowing limits, power to invest and relevant guidance. It is also informed by the CIPFA Prudential Code 2017 and Treasury Code of Practice 2017 and relevant guidance. In line with best practice set out in the Prudential and Treasury Codes, it:
 - applies a long-term approach
 - explores external influence on the Capital Strategy e.g. a Local Enterprise Partnership
 - examines commercial activity/ambition
 - determines implications of the Treasury Management Strategy
 - ensures Council Plan priorities drive capital investment
 - examines available resources and capacity to deliver
 - assesses affordability against ambition and addresses any gap
 - identifies capital financing principles
 - demonstrates integration with other strategies and plans
 - produces a 5-year capital investment plan, with actions, timescale, outputs and outcomes; plus a five-year funded programme in line with the Medium Term Financial Strategy
 - identifies risks and mitigations
 - outlines capital governance, monitoring, processes and procedures.
- 1.4 Several external organisations and partners help inform the Council's capital strategy, including district and borough councils via local plans and partnerships and funding bodies, including Government departments and devolved funding bodies. The Capital Strategy brings together the demand for capital investment and the available funding to enable the Council to set out its plan to fund the development and delivery of its priorities over the medium term through the five-year Capital Programme.

2. Principles

2.1 Capital expenditure is defined as expenditure that results in the acquisition, construction or enhancement of an asset that continues to benefit the Council for a period of more than one financial year. Assets can include land, buildings, roads and plant and equipment. At West Sussex County Council (WSCC),

- spending on projects can be capitalised if they meet the definition of capital expenditure.
- 2.2 The Capital Strategy sets the direction for the next 20 years. It informs and shapes the five-year Capital Programme, which acts as the delivery mechanism for the Strategy. The Capital Programme is reviewed and updated annually to ensure it remains focused on the Council's Priority Outcomes and can react to changes in circumstances.
- 2.3 The key principles of the Capital Strategy are:
 - Maintenance of assets is prioritised ahead of other projects
 - Capital expenditure contributes to the achievement of the Council's Priority Outcomes
 - Investment decisions make the best use of resources
 - Capital investment decisions are made within a clear framework
 - There is a corporate approach to generating capital resources
 - Business intelligence data drives long-term asset planning to meet the needs of services
- 2.4 Block Maintenance Programmes of investment are prioritised for funding ahead of any further investment projects. Block Maintenance Programmes are made up of:
 - Asset condition works maintaining assets at an agreed level
 - ICT infrastructure ensuring the Council remains able to deliver a modern and compliant service
- 2.5 Other projects are considered after the Block Maintenance Programme has been financed based on the extent to which they contribute towards the Council's Reset Plan priorities. Projects are assessed via business cases demonstrating they will deliver benefits derived from the Reset Plan priorities and the extent to which they impact ongoing revenue costs to the County Council.
- 2.6 Projects that deliver Reset Plan objectives and are self-financing, in that the revenue benefits include income sufficient to cover the total cost of delivery, including financing costs, are funded from the Future Economic Developments line in the programme. Section 7 covers the arrangements for the projects funded from the Future Economic Developments line in detail.

3. Programme Objectives and Priorities

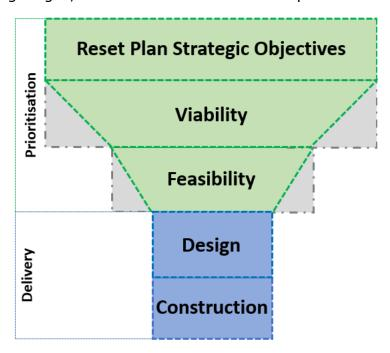
- 3.1 The West Sussex Reset Plan sets out the Council's vision and priority areas for the county. Individual Service Business Plans identify objectives for each service to deliver the Reset Plan for their area of responsibility. Service-owned Asset Management Strategies set out the fixed asset requirements and opportunities to deliver those objectives.
- 3.2 The Block Maintenance Programme includes the following areas of asset management:
 - Corporate Estate maintenance including the corporate and serviceoperated estate
 - Schools maintenance across the Local Authority maintained school estate

- Highways maintenance including network condition-based repairs, upgrade and replacement of signals and signage and structural maintenance
- Fleet investment in the Council's vehicles including Fire and Rescue,
 Highways and Transport and Social Care vehicles
- Energy efficiency projects where external Salix funding pays back the investment
- ITC investment so the Council can deliver modern and compliant services
- 3.3 Other projects are discretionary and the justification for prioritising investment is made via a business case. The business case considers the extent to which projects deliver Reset Plan objectives set against technical project deliverables and the financial impact to the Council. Where the Council receives external funding to meet strategic demands and objectives (including provision of school places and highways improvements to meet increased demographic and development demand), this reduces or even eliminates the capital costs of projects. Financial considerations include:
 - Cost Avoidance projects that fully offset the costs of increasing service demand, including the cost of project development and delivery with a clear net revenue payback
 - Cost-Neutral Outcome projects that deliver service outcomes that can be delivered at no additional net revenue cost to the Council, including project development, delivery and priced risk
 - Strategic Investments with a longer-term payback period within the approved framework governing the approach to acquiring investment assets, including that cash receipts on disposal to be treated as general capital receipt
 - Borrowing costs where external funding is not received, the cost of borrowing is included to indicate the full cost of project delivery
- 3.4 Current examples of Opportunity Programme spend include: Highways Major Projects, funded from external grants and developer contributions; and SEND Strategy, where increased in-county capacity reduces requirements for more costly independent placements.
- 3.5 Future Economic Developments is a financing line in the programme through which projects are developed according to the same process as projects in the Opportunities programme but financed under different arrangements. Projects are funded from Future Economic Developments because the revenue benefits exceed the total cost of their delivery, including development, operational and financing costs. As such, the revenue cost of borrowing is not budgeted.

4. Corporate Governance Arrangements for Capital Investment

4.1 The Block Maintenance Programmes are approved via a simple business case led by service asset condition survey data. Agreed condition scoring methodologies define an on-going programme of activity designed to maintain an overall standard for each type of asset. A list of proposed works is presented each year, with delivery, changes and reactive budgets delegated to the relevant Asset Manager. A list of actual works completed in the previous year and impact on the overall condition is included alongside options for future years programmes and funding.

- 4.2 Other proposed projects are led by Reset Plan objectives based on service data and expressed through Asset Management Strategies. A framework of clear investment criteria is agreed by elected members as a filter to ensure that project development time and costs are focused on the projects and options most likely to meet service and corporate objectives.
- 4.3 Each project is brought through a standard gateway process characterised by the following stages, which focus and reduce the options taken forward:



- 4.4 Detailed planning is delegated to officers within an approved Capital Prioritisation Framework. Proposals are assessed via standard business case demonstrating the extent to which they contribute towards Reset Plan strategic objectives and performance indicators and:
 - Contribute towards the execution of Statutory functions
 - Incur capital costs against corporate resources
 - Invest to save, with a clear revenue payback
 - Invest strategically, with a longer-term payback period
 - Support the Council's Climate Change Strategy
- 4.5 Revenue viability funding is allocated to projects emerging from service asset strategies demonstrating likely contributions to corporate objectives. Investment of revenue feasibility funding is subject to senior officer approval of shortlisted options.
- 4.6 Member approvals are required for delivery stages for significant and high value projects and changes and projects costing over £0.5m are subject to Key Decision before proceeding. Lower value or less significant changes are approved within agreed limits set out in Table 1.

Table 1 Senior officer approval limits

Limit	Approval
(i) Where the level of investment or variation is no more than 5% of the total project cost or no greater than £250,000	Senior officer
 (ii) Where, not fitting within (i), the level of investment or variation is no more than 10% of the total project cost or no greater than £500,000 and (iii) Where the decision has not previously been marked by the relevant Cabinet Member for decision by the Cabinet Member 	Senior officer will consult the Cabinet Member before deciding
(iv) Where the matter has been the subject of previous Cabinet Member decision delegating further decisions	Delegated Officer
(v) Where the relevant Executive Director, in discussion with the Cabinet Member, does not consider the matter to be politically sensitive and so the use of officer delegation would be appropriate	Executive Director

- 4.7 The overall programme approach is reviewed and approved by the County Council each year at its budget setting meeting and Financial Regulations (Financial Regulation B, paragraphs 2.2 2.4) set out the associated governance arrangements.
- 4.8 Options appraisals are based on the HM Treasury Green Book five-case business case model, adapted to meet local requirements1. All business cases and project changes are reviewed at officer 'Programme Board' meetings before being recommended to the relevant decision-maker for approval.
- 4.9 As well as the maintenance programmes, large schemes and development projects that make up much of the Capital Programme, the Council also allocates grants to community groups. Grant Allocation programmes are approved by the County Council based on their SOC and delegated to an identified member or officer to make awards in accordance within the agreed process.
- 4.10 A quarterly performance report on the Capital Programme is published in the Members' Bulletin and linked to the Members' Information Network database. Oversight of programme performance management is part of the core business of the Cabinet and the Performance and Finance Scrutiny Committee (PFSC) each quarter. Scrutiny committees may also consider individual projects.
- 4.11 The quarterly report includes a summary of the Capital Programme Risk Register, maintained in accordance with the Council's Risk Strategy. The Risk

Strategic – there is a robust "case for change" which meets corporate objectives

Economic – the scheme delivers value for money

Financial – the scheme is affordable within capital and revenue resources

Commercial – procurement arrangements and any deal structure have been considered **Management** –ensuring strong arrangements for the set-up and delivery of the project

¹ HM Treasury's Green Book Five-Case Model, is as follows:

Register is reviewed monthly at officer programme boards and a summary of new and changed risks is presented to the senior officers on a monthly basis, or escalated directly, as appropriate.

5. Current 5-year programme

5.1 Capital investment is made in order to maintain, support and enhance delivery of the County Council's strategic objectives as set out in the Reset Plan. The Reset Plan objectives and current programme allocations in each area are set out below:

Keeping people safe from vulnerable situations

- Children's Social Care a programme of development of existing Children's Social Care placements to provide improved and more local services for vulnerable children and young people
- Adults' Social Care a range of investments in the care market, including the high needs sector, Extra Care and in-house improvements
- Live Training Centre and Horsham Fire Station a new fire station and training centre, ensuring future emergency response needs are met
- Fire and Rescue Service equipment keeping the service supported with stateof-the-art emergency response equipment
- Highways safety and resilience improvements including flood riskmanagement, road safety schemes and footways improvements

A sustainable and prosperous economy

- Growth Programmes strategic infrastructure improvements improving connectivity and access to the town centres at the heart of the West Sussex economy
- Digital Infrastructure providing the infrastructure backbone for gigabit accessibility for businesses and residents
- Major Highways Projects including the Lyminster Bypass, re-alignment of the A29 between Bognor and Westergate and corridor improvements on the A2300 and A259
- Local Transport Improvements a programme of traffic management schemes aimed at improving traffic flow

Helping people and communities to fulfil their potential

- Additional School places to meet the needs of our growing communities
- Special Educational Needs and Disabilities Strategy a programme of investment in additional places in West Sussex schools, increasing quality and local choices
- School Access Initiative enhancing the choices for children with special educational needs by making minor adaptations to accommodate a wider variety of needs in mainstream schools

• Safeguarding Schools – boundary and access improvements to ensure that children are safe and secure within schools

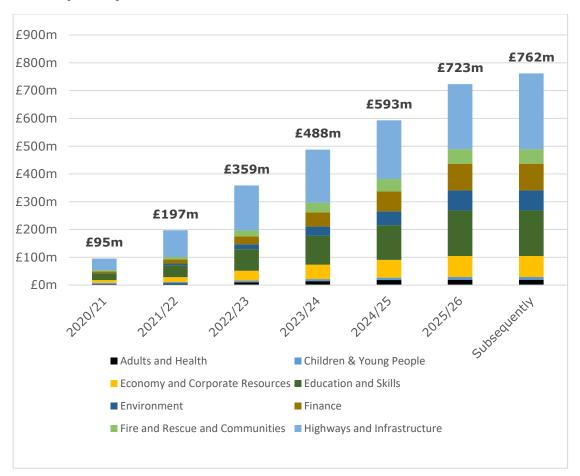
Making best use of resources

- Highways maintenance across the networking, including programmes addressing the condition of carriageways, footways, structures, signals
- Education property maintenance across the school estate, ensuring that schools are safe, secure and suitable learning environments
- Corporate maintenance across the property estate, ensuring that buildings are safe, secure and suitable for service requirements
- Energy Generation exploring green energy technology to reduce the Council's reliance on fossil fuels, reduce carbon consumption and maximise costefficiency of energy usage
- Carbon reduction targeting investment in low-carbon upgrade options for routine maintenance and planned projects
- Corporate estate improvements including major development projects at Broadbridge Heath Park development and Horsham Enterprise Park, as well as tactical site improvement works to optimise usage and future options
- Waste management ensuring closed landfill sites are suitably maintained and managed to protect local environments
- Fleet investment in the Council's vehicle requirements to support activities across the range of services

6. Capital Programme expenditure and funding

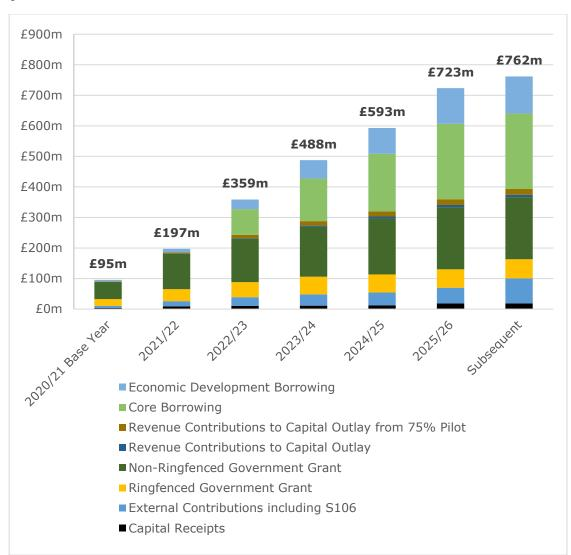
6.1 The total value of schemes in the 2021/22—2025/26 capital programme is £666.5m. Figure 1 analyses the Capital programme; Appendix A gives further details.

Figure 1: Capital programme expenditure 2020/21 to 2025/26 and subsequent years



- 6.2 Capital expenditure may be financed from a range of corporate and external resources. Corporate resources include capital receipts, revenue contributions, reserves and corporate borrowing. External sources include Government grants and private sector contributions such as developer contributions. External resources can sometimes come with limitations on their use such as ring-fenced grants or restrictions on the application of s106 funds. The programme reflects capital spending plans at the date when the County Council formally approves the Budget and MTFS. During the year additional funding (for instance, capital grants or developer contributions) may become available.
- 6.3 The assumed funding profile for the programme to 2025/26 is shown in Figure 2.

Figure 2: Capital programme funding 2020/21 to 2025/26 and subsequent years



- 6.4 Capital plans, outlined in section 5, show a borrowing requirement of £6.9m is required to finance the Council's capital expenditure plans in 2021/22.
- 6.5 The revenue impact (capital financing cost as a percentage of net revenue streams) of the recommended borrowing strategy for the Council's capital programme (excluding Economic Development schemes, PFI and finance leases) is outlined below in Table 2. As part of the capital financing cost, the Council has to make an annual contribution from revenue to repay long-term borrowing, namely its Minimum Revenue Provision (MRP). Appendix B sets out the Council's (MRP) Statement for 2021/22.

Table 2: Revenue impact of the Capital Programme borrowing strategy (excluding Economic Development schemes, PFI and finance leases)

	2021/22 Estimate £m	2022/23 Estimate £m	2023/24 Estimate £m	2024/25 Estimate £m	2025/26 Estimate £m
Net Revenue Expenditure	624.8	633.9	656.9	687.2	700.0
Capital Programme Financing Charges					
- MRP	10.8	11.2	13.7	15.9	17.8
- Interest	17.9	17.5	18.5	19.3	21.0
Total	28.7	28.7	32.2	35.2	38.8
% Ratio	4.6%	4.5%	4.9%	5.1%	5.5%

- 6.6 The implications of the capital programme outlined in paragraphs 6.1 to 6.3 in terms of the Council's Authorised Borrowing Limit and Operational Boundary are detailed in the Treasury Management Strategy Statement which is set out in Annex 2(b) of the main budget report.
- 6.7 The Council has considered long term capital planning and the implications this will have on both the level of borrowing and the revenue budget. As at 31 March 2021 the Council had external loans with the Public Works Loans Board (PWLB) totalling £474.8m, with a maturity profile which stretches out to 2071. Appendix C sets out the Council's borrowing profile to 2071 and assumes that from 2026/27 onwards the Council has an annual core programme borrowing requirement of £20m and continues to hold useable reserves, provisions and working capital (£130m each year from 2043/44 onwards).
- 6.8 Within the Economic Developments borrowing figures, the borrowing need gradually reduces over the period to 2071, due to both the application of capital receipts generated by some of the Economic Development projects, along with other projects generating revenue returns to reduce the associated borrowing need.
- 6.9 A list of the relevant Prudential Indicators for 2021/22 to 2025/26 is set out in Annex 2(c) of the main budget report, including the commercial investment indicators.

7. Non-Treasury Investments

- 7.1 The Council's capital investment plans (Section 3) includes a portfolio of Economic Development projects, or non-treasury investments. This portfolio will generate economic benefit to the county and a revenue return to the Council, which will meet the West Sussex Reset Plan objectives. The Council's Economic Development projects are only agreed when supported by approved business cases and subject to members' obtaining appropriate assurance regarding the security of capital sums involved. PFSC undertakes appropriate scrutiny.
- 7.2 Examples of the Council's non-treasury, Economic Development, investments include (but are not limited to) the following.
 - Working in partnership with other councils to improve energy efficiency and reducing energy costs for the local residents and small to medium-sized

- businesses in Sussex (including solar farms and solar panel installations).
- Third party loans and investments made for service purposes.
- Corporate estate improvements including major development projects at Broadbridge Heath Park development and Horsham Enterprise Park, as well as tactical site improvement works to optimise usage and future options
- 7.3 Business cases for all schemes set out the economic or regeneration benefits for the community, together with the funding arrangements and all associated revenue costs (for instance the cost of borrowing) applicable to the schemes. Business cases demonstrate the ongoing stewardship, sustainability, affordability and benefits of any proposed project. Funding arrangements may include (but are not limited to) the following:
 - Corporate borrowing when evidenced that any income return will first cover all associated revenue (capital financing) costs.
 - Share capital in companies associated with the project(s).
 - Capital receipts generated by the project(s).
- 7.4 The Council acts prudently investing in Economic Development projects, including a rigorous evaluation of potential opportunities and risks against the principles outlined above. As a minimum, the Council discloses the assessment of Economic Developments and the associated capital financing costs over the life-cycle of the MTFS; but also as assessed over the longer-term (as set out in the Prudential Indicators Annex 2(c) within the main budget report).
- 7.5 The Council's Economic Development projects forecast to achieve a contribution net of capital financing costs (MRP and interest) of £1.2m in 2020/21 as shown in Table 3.

Table 3: Financial performance of Commercial and Economic Development projects 2020/21

Commercial and Economic Development scheme type	Investment to date £m	Capital financing costs £m	Forecast income £m	Net contribution £m
Investment properties	34.890	1.262	2.060	0.798
All solar & battery storage projects	19.037	1.027	1.390	0.363
Total	53.927	2.289	3.450	1.161

8. Flexible Use of Capital Receipts Strategy 2021/22

- 8.1 In 2019/20 and 2020/21, the Council approved the flexibility to apply capital receipts to fund transformation projects as enabled by the Secretary of State's Direction and outlined in the Government's Statutory Guidance on the flexible use of capital receipts. For 2021/22, the Council proposes to use the flexibility to fund up to £10.0m qualifying transformation expenditure, although the use of capital receipts flexibility is not currently built into the proposed budget. Should availability of suitable, qualifying projects and funding allow, the Council will consider adding projects it will fund through flexible use of capital receipts and this will be reported through the Quarterly Performance Monitor.
- 8.2 The Council's flexible use of capital receipts to fund transformation projects will continue to be subject to development and approval of robust business cases.

The business cases will demonstrate that: the initiative will transform services, generate future savings or reduce future costs, and the costs being funded are implementation or set up costs and not on-going operational costs.

9. Risks

9.1 Preparation, financing and delivery of a multi-year capital programme involves a series of risks. Operational risk management is undertaken proportionately across the range of individual projects and programmes in the wider capital programme. Table 4 sets out the Capital Strategy risks and their mitigations.

Table 4: Capital programme risks and mitigations

Key Risk	Mitigations
Schemes taken forward do not support West Sussex Plan objectives	 Service Strategies and Asset Management Strategy aligned with West Sussex Plan Member engagement in Capital Strategy development and in shaping prioritisation of the programme Member scrutiny ahead of County Council approval
High priority scheme not reflected in existing capital plans	Yearly review of prioritiesGovernance flexibility to amend priorities in-year
Availability of feasibility and other revenue funding constrains approved capital plans	 Creation of Feasibility Reserve Outline Business Cases to include feasibility funding requirement Future programmes to be funded on basis of capital and revenue requirements
Schemes' total costs are above budget	 Comprehensive viability/ feasibility studies undertaken before capital estimates are included in the funded programme Budgets managed by SRO and programme sponsors within defined functional programmes
Lack of capacity prevents timely delivery of schemes	 Use of multi-disciplinary consultancy (MDC) for professional services Monthly highlight reports for timely identification and resolution of resource issues
Unaffordability of financing costs in revenue budget	 Preparation of Treasury Management Strategy MTFS budgets reflect ongoing revenue costs of capital programme
Economic Development schemes fail to generate an adequate revenue return	 Rigorous evaluation and scrutiny of business cases before making investments Regular monitoring of income against relevant costs
Expiry of time limited S106 contributions	Monitoring system in place to ensure that contributions are spent within appropriate time period

Key Risk	Mitigations
Spending is not in line with grant conditions (e.g. Local Growth Fund)	 Monitoring of spending against agreed profiles and grant conditions Negotiation with grant-awarding bodies where conditions may not be met
Interest rate volatility regarding borrowing	Regular monitoring of interest ratesUse of external advisors
Implications of Brexit both on delivery and financing of capital programme	Regular monitoring and awareness

10. Knowledge and Training

- 10.1 Comprehensive Capital Programme and Project Management training was undertaken during the summer of 2016, reaching the majority of Programme and Project Managers following the implementation of governance arrangements in December 2015. Further Project Management and Business Case development training was undertaken ahead of a review of capital governance and management arrangements. Further training and support will be put in place following implementation of the review. The Capital Programme Office provides advice and support to programme and project managers on an ongoing basis.
- 10.2 The Council uses professional advisory services as necessary in the preparation and delivery of its capital programme. For example, these include:
 - Faithfull + Gould (multi-disciplinary consultant)
 - WSP (highways and public realm consultant)
 - Savills (property advisory services)
 - Montagu Evans (valuers)
 - Link (treasury management advisory)
- 10.3 CIPFA's Treasury Management Code of Practice requires that staff with responsibility for treasury management and property investment receive adequate training. Staff undertake regular professional training to ensure their skills are kept up to date. Future training needs are periodically reviewed as part of staff appraisals and personal development plans. Training options for officers include professional qualifications from CIPFA and other appropriate organisations; attendance at workshops and seminars run by the Council's appointed treasury management advisor; and on the job training.

Appendices

Appendix A - Capital Programme Portfolio Pages

Appendix B - Minimum Revenue Provision (MRP) Statement 2021/22

Appendix C - Illustrative External Debt/Internal Borrowing Projections

Appendix D - Graphical Illustration of Debt Projections to March 2071

Appendix E – Flexible Use of Capital Receipts

Background papers

Statutory Guidance on the Flexible Use of Capital Receipts (updated) Department for Communities and Local Government, March 2016