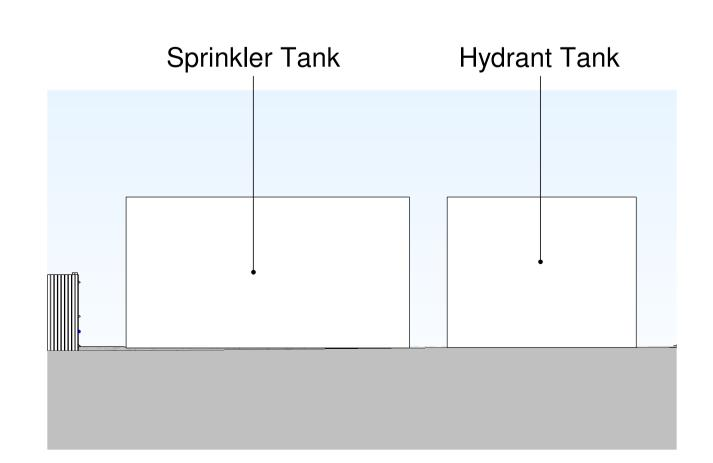
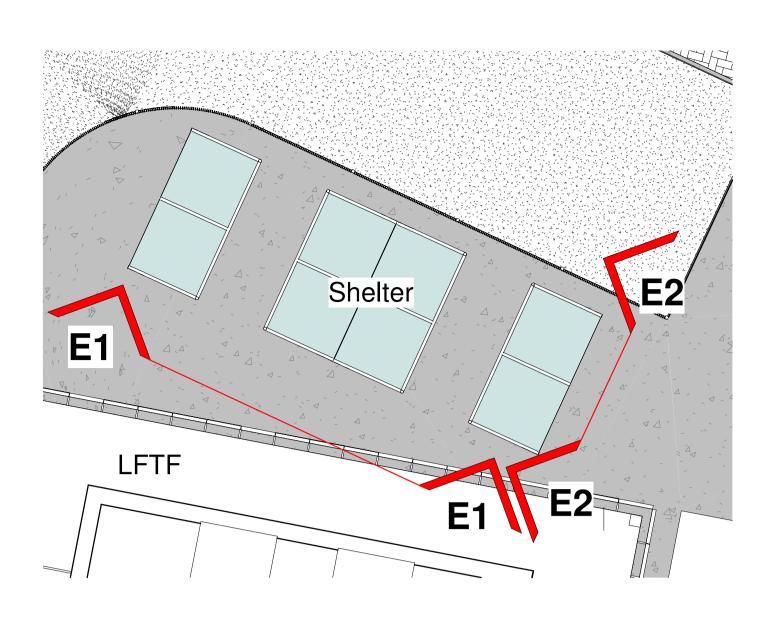


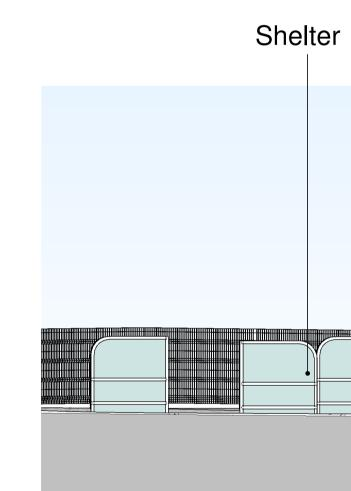
## **D1 - Hydrant Tank** 1:100



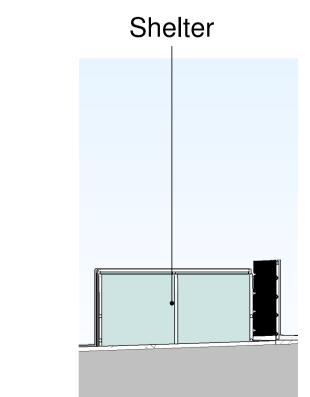
## **D2 - Hydrant and Sprinkler Tank** 1:100



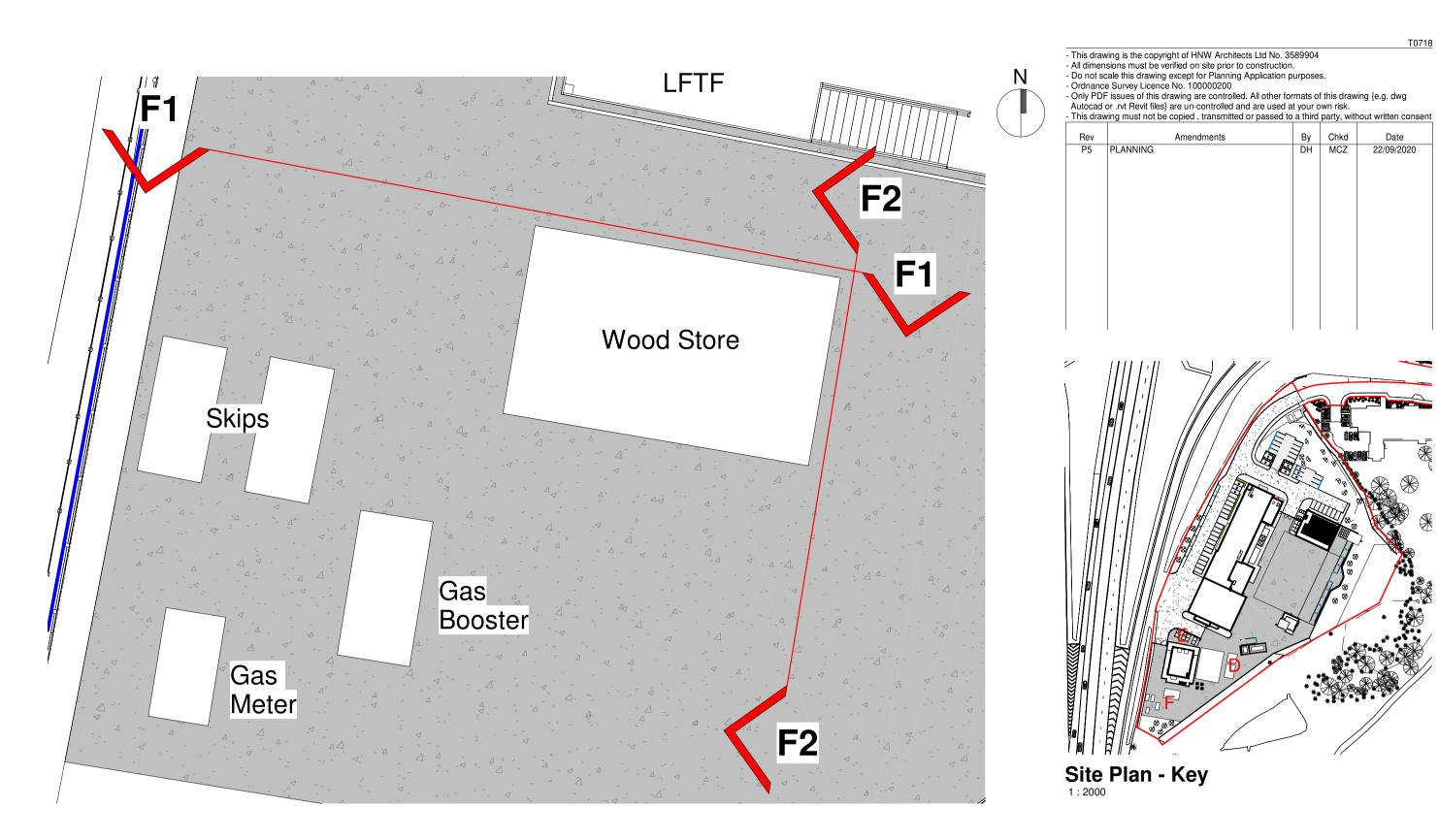
Site Plan - Shelter



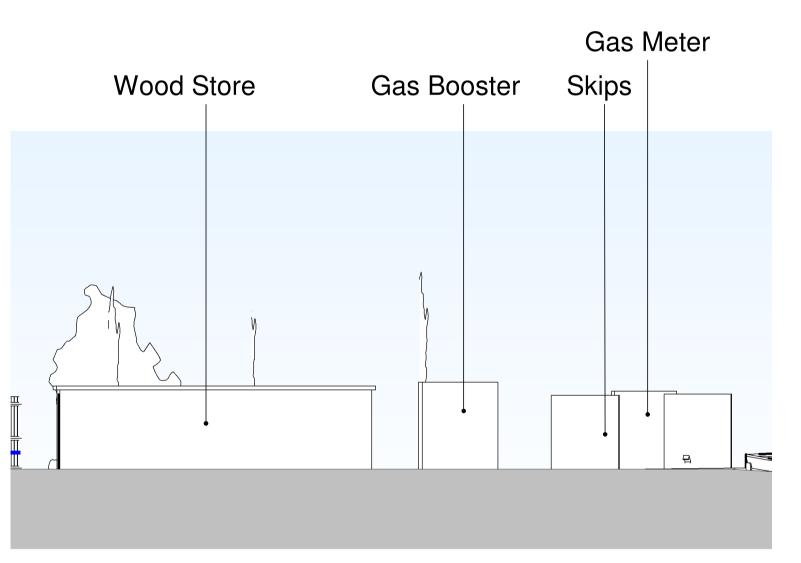
E1 - Front of Shelter



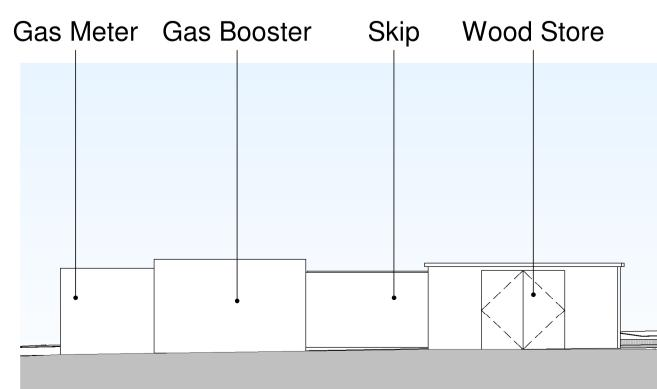
E2 - Side of Shelter 1:100

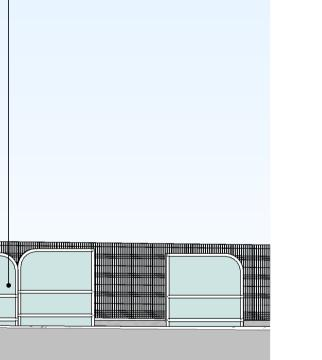


## Site Plan - Wood Store, Skips, Gas Meter and Gas **Booster** 1 : 100



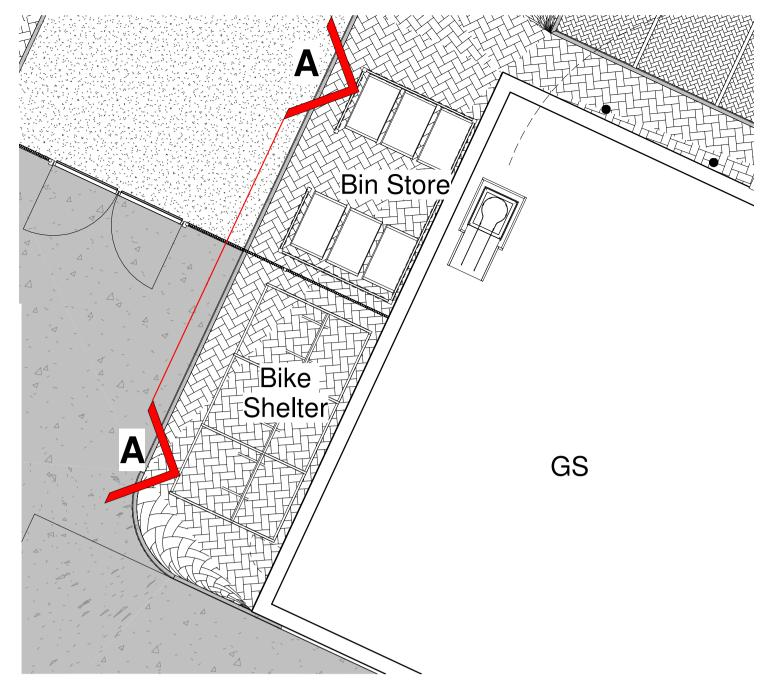
## F1 - Wood Store and Skips

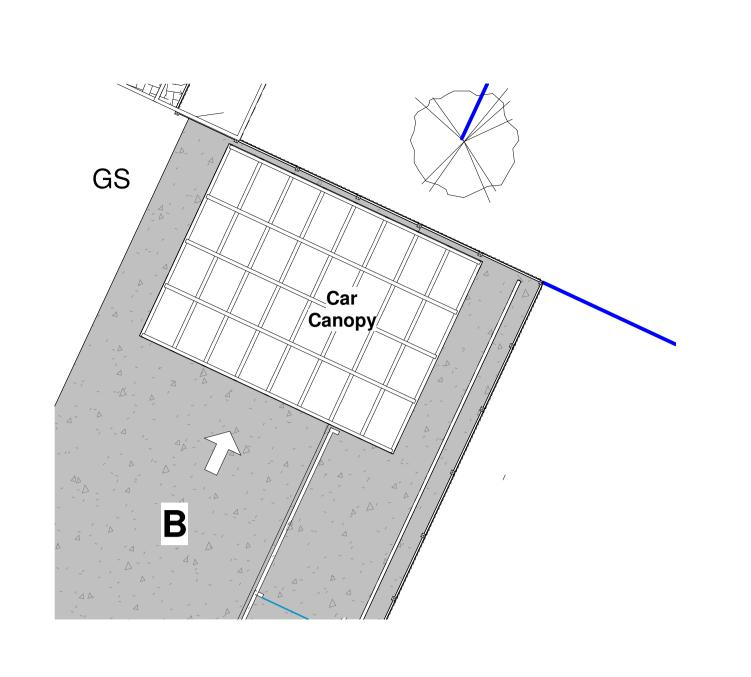






	Proposals i d MEP Eng		coordination with	Structural,
subject	to utilities :	search, legal b	y/ approximate 8 oundaries and nent through cons	
This dra amendi coordin	ments may ation of Co	bject to further be necessary nsultant/ Buildi	coordination. Re following receipt ng Control/ Fire/ oplier Information	and Acoustic
Archite	ctural, Strue	ctural, Civil, M	unction with all re EP, and Specialis ations schedules	st
0m 1m	2.5m	5m		10m
Scale Ba	ar 1:100 (	@A1		
Project				
-	tt Dixon Im Fire S	tation and T	raining	
	Cheeked by	HNW Project No.	Date Created	
Drawn by DH	Checked by	19038	FEB 2020	ect;
Scale A1- As	indicate		ISO 9001 Quality Management Fs45237 EM5578477	chite
Drawing Title	!		F345237 EP3576477	ar c
Site Bu	ildings - I	Plans and E	levations	
Drawing status			Revision	
Plannir	<u> </u>		P5	
Drawing Nan			70	
		ZZ-DR-A-32	-	
61 North	Street, Chic	hester, West Su:	ssex, PO19 1NB	





Site Plan - Bike Shelter and Bin Store

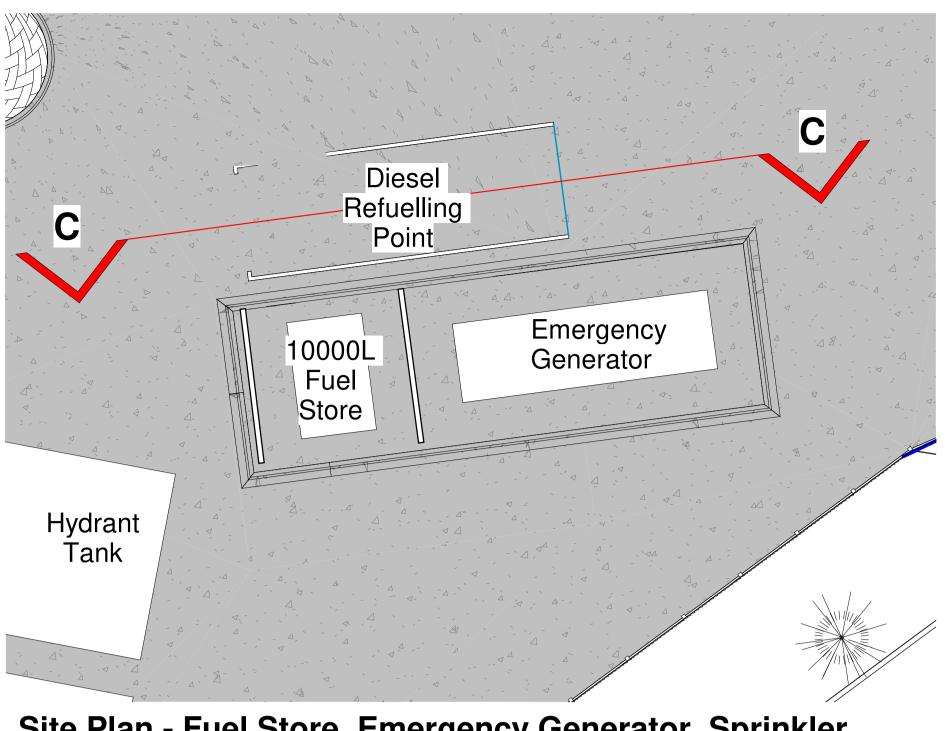
Site Plan - Car Canopy



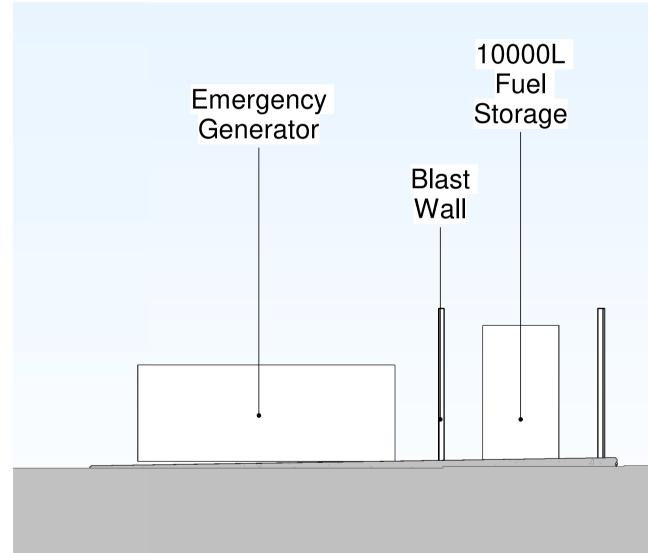


A - Elevation - Bike Shelter and Bin Store

B - Broxap Canopy BXMW/CWASH

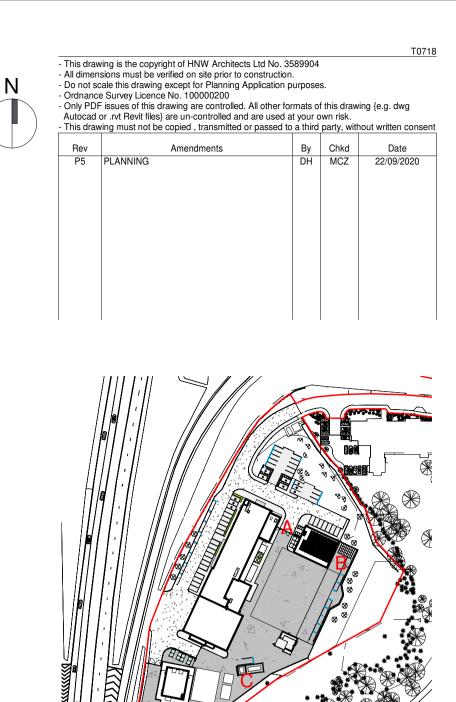


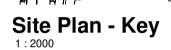
Site Plan - Fuel Store, Emergency Generator, Sprinkler Pump Room and Sprinkler Tank

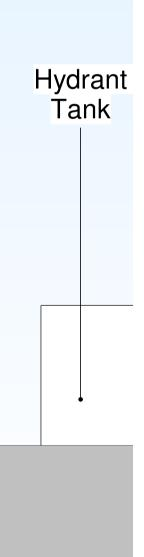


C - Elevation - Fuel Store, Emergency Generator, Sprinkler Pump Room and Sprinkler Tank









<b>Note:</b> Design Proposals require further co Civil and MEP Engineers	coordination with Structural,
Note: All measurements are preliminary/ subject to utilities search, legal bo detailed layouts/design developme	undaries and
<b>Note: Coordination</b> This drawing is subject to further of amendments may be necessary for coordination of Consultant/ Buildin Engineer and Subcontractor/ Supp	ollowing receipt and g Control/ Fire/ Acoustic
<b>Note:</b> This drawing is to be read inconjur Architectural, Structural, Civil, MEI Subcontractor drawings, specificat information.	P, and Specialist
0m 1m 2.5m 5m	10m
Scale Bar 1:100 @A1 Project Willmott Dixon Horsham Fire Station and Tra Centre	aining
Project Willmott Dixon Horsham Fire Station and Tra	aining Date Created
Project Willmott Dixon Horsham Fire Station and Tra Centre	
Project Willmott Dixon Horsham Fire Station and Tra Centre Drawn by Checked by HNW Project No.	Date Created FEB 2020
Project Willmott Dixon Horsham Fire Station and Tra Centre Drawn by Checked by HNW Project No. DH MB 19038 Scale A1- As indicated Drawing Title	Date Created FEB 2020
Project Willmott Dixon Horsham Fire Station and Tra Centre Drawn by Checked by HNW Project No. DH MB 19038 Scale A1- As indicated Drawing Title Site Buildings - Plans and Ele	Date Created FEB 2020
Project Willmott Dixon Horsham Fire Station and Tra Centre Drawn by Checked by HNW Project No. DH MB 19038 Scale A1- As indicated Drawing Title Site Buildings - Plans and Ele Drawing status	Date Created FEB 2020
Project Willmott Dixon Horsham Fire Station and Tra Centre Drawn by Checked by HNW Project No. DH MB 19038 Scale A1- As indicated Drawing Title Site Buildings - Plans and Ele Drawing status Planning	Date Created FEB 2020