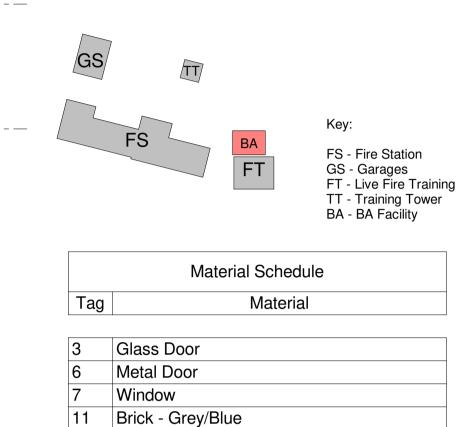


2 Elevation North

4300

▼ 01-Roof Floor

FFL 37500 ______00-Ground_

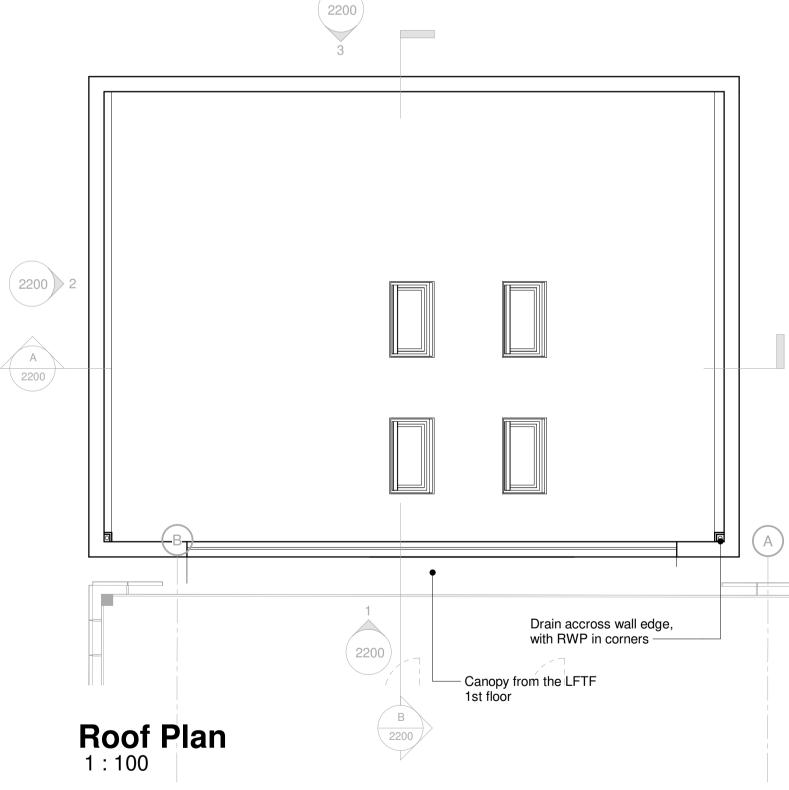


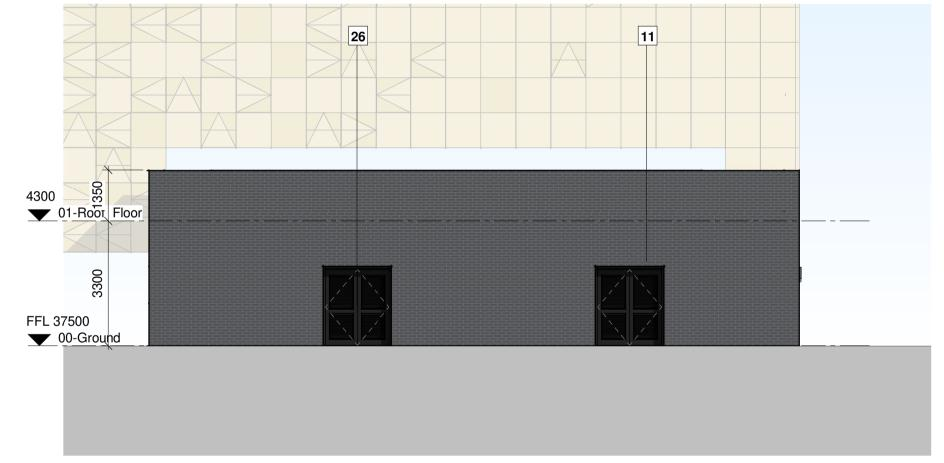
24 Safety Rail

26 Louvered Door

- This drawing is the copyright of HNW Architects Ltd No. 3589904 All dimensions must be verified on site prior to construction.
 Do not scale this drawing except for Planning Application purposes.

 Ordnance Survey Licence No. 100000200
 Only PDF issues of this drawing are controlled. All other formats of this drawing {e.g. dwg Autocad or .rvt Revit files} are un-controlled and are used at your own risk. This drawing must not be copied, transmitted or passed to a third party, without written conse





BA.00.002

BA Room

BA.00.006

Compressor

BA.00.001

Training Room

BA.00.011

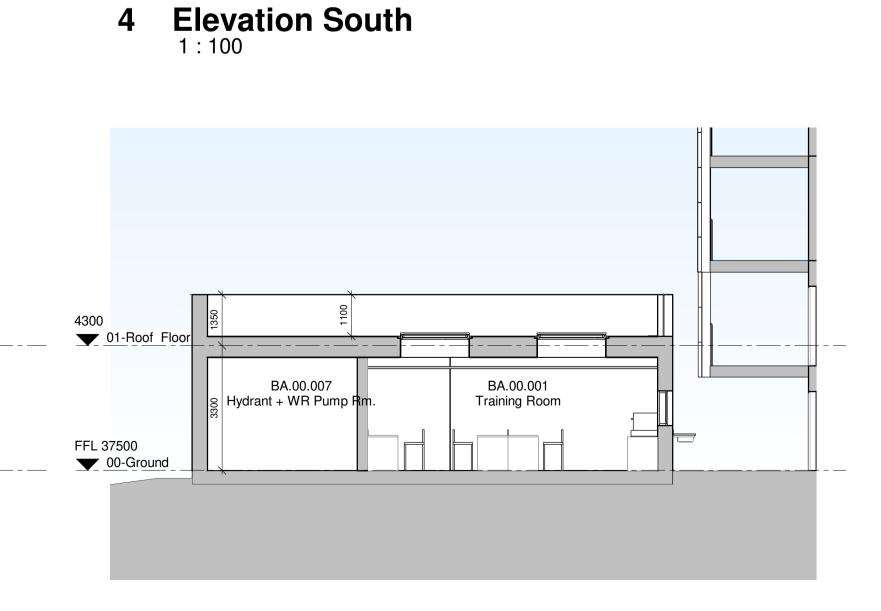
WC

Elevation West

▼ 01-Roof Floor

A Section A 1:100

FFL 37500 ▼ 00-Ground



B Section B 1:100

Scale Bar 1:100 @A1 Willmott Dixon 19038 - Horsham Fire Station Drawn by Checked by HNW Project No. Date Created TJ JAN 2020 Drawing Title BA Facility - Plans, Sections and Elevations Drawing status Planning P7 Drawing Name HBC-HNW-BA-ZZ-DR-A-2200 61 North Street, Chichester, West Sussex, PO19 1NB

Design Proposals require further coordination with Structural,

All measurements are preliminary/ approximate & subject to utilities search, legal boundaries and

Engineer and Subcontractor/ Supplier Information.

This drawing is to be read inconjunction with all relevant Architectural, Structural, Civil, MEP, and Specialist

Subcontractor drawings, specifications schedules and

detailed layouts/design development through consultation.

Note: Coordination
This drawing is subject to further coordination. Resultant amendments may be necessary following receipt and coordination of Consultant/ Building Control/ Fire/ Acoustic

Civil and MEP Engineers